
Music Theory Worksheet No. 2

(Lesson 16)

Part 1: Identify the notes not in the scale.

Assuming the following piece is in C major, Circle all of the notes that are not in the C major scale.



Part 2: Identify the notes not in the scale.

Now assume the following piece is in **G major**. Circle all of the notes that are not in the G major scale.

Air on the G String

Simplified




On the next pages are the answers. Try hard to think through all of your answers before you look at the correct answers!

Music Theory Worksheet No. 2 (Lesson 16)

ANSWER KEY

Part 1: Identify the notes not in the scale.


Assuming the following piece is in C major. Circle all of the notes that are not in the scale.



Part 2: Identify the notes not in the scale.

Now assume the following piece is in **G major**. Circle all of the notes that are not in the scale.

Air on the G String



Easy? Hard?

If that was hard, re-watch the videos again. If it was easy, keep going! It will get harder soon!